

AMFCOMPACT

Enhanced Auto Mains Failure generator controller

AMF COMPACT is one controller of a complete range for energy sources and power plant management: generators, mains, PV/wind, batteries storage, tie breakers. This controller is dedicated to a large variety of standby diesel or gas generators, offering an automatic management of transfer switch on mains failure, as well as monitoring, control and protection of engine, alternator and power bus bars. It offers flexibility and time saving thanks to its simple wiring, all features included (no option), and easy programming.

Hardware display

The controller is available in both switchboard panel mounted version with display, or core base mounted version and compatible with i4Gen touchscreen color display range.

Software

The controller is configurable from its front panel display, from i4Gen HMI, or through the free i4Gen Suite software.

ĽK (€ ∞∰ [f][

devices


Remote access (optional)

available for custom mapping).

Automatic versions update

secured remote communication provided by Zoho Assist

CORE BASE DIN RAIL MOUNTED VERSION



SWITCHBOARD MOUNTED VERSION WITH DISPLAY

Part numbers:

- Supervise, configure and control your power plant from anywhere through a reliable and

- Client (master): create custom frames in reception or transmission to read or write datas

- Server (slave): allow other devices to read/write the controller registers (with 300 registers

On-board modbus TCP client and server for integration with other

Receive E-mails from i4Gen when an event, an alarm or a fault is triggered.

Automatic update of controller firmware and PC software versions.

A56-AMF-00 Switchboard mounted version with display A56-AMF-10 Core base mounted version

KEY FEATURES

• Easy connection to controllers

Automatic detection of controllers on the Ethernet network for fast and easy connection.

J1939 ECU addresses automatic detection

Automatic detection of all J1939 devices on the same CANbus network.

Guided experience

- Only parameters and measurements relevant to the user are accessible
- 2 operating modes available: standard and advanced, to suit the skill level of the user
 Built-in documentation in i4Gen

- Dynamic display of the mimic diagram and the control buttons.

Enchanced graphical display

Important information are displayed on easy-to-read graphical widgets: numerical values, bar graphs, gauges, curves, animated synchroscope....

User friendly equations programming

Easily program your own equations using the drag & drop Easyflex feature.

OTHER FEATURES

Power control and management

- Mains failure detection and changeover.
- Load shedding management to ensure that priority loads are supplied in case of mains failure.
- Auto Start function management.
- Automatic or manual control of circuit breakers with malfunction alarms management.
- Override mode (protections inhibition + dedicated hour meter) following NFE 37-312 certification.

Enhanced ECU support through J1939

- Automatic management of the standard frames
 - Possibility to create and configure up to 10 customised J1939 frames (reception and transmission)
 - Management of DTC and DPF/SCR frames (Tier 4 final and Stage 5 engines) - Sniffer/Spy feature to analyse CAN J1939 frames

Displayed information

- Alarms and events logging: Detailed history log with timestamps of the 500 last events, alarms and faults for easy and fast troubleshooting.
- Electrical measures supervision.
- Engine mechanical measures supervision.
- Inputs/Outputs status.

RE

CRE TECHNOLOGY - 130, allée Charles-Victor Naudin - Zone des Templiers - SOPHIA ANTIPOLIS - 06410 BIOT - FRANCE Phone : + 33 (0)4 .92.38.86.82 - www.cretechnology.com - info@cretechnology.com DOCUMENT INDEX: H2023

Programming

- Scheduler: Periodic or one-off execution of specific functions and modes can be scheduled.
- Alternative parameters values configurable and switchable using digital inputs or through modbus TCP.

Options

• Compatibility with MTU MDEC engines.

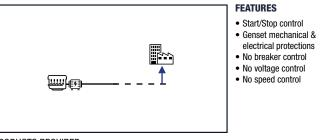


AMF COMPACT

Enhanced Auto Mains Failure generator controller

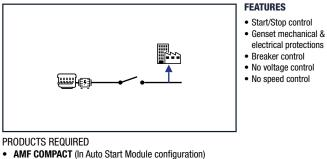
APPLICATION EXAMPLES

SINGLE GENSET WITHOUT BREAKER: AUTO START CONTROLLER

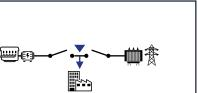


- PRODUCTS REQUIRED
- AMF COMPACT (In Auto Start Module configuration)

SINGLE GENSET WITH 1 BREAKER: AUTO START CONTROLLER



SINGLE STANBY GENSET WITH CHANGE OVER MODE (AUTO MAINS FAILURE)

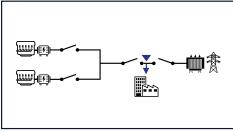


- FFATURES
- · Start/Stop control · Genset mechanical & electrical protections
- Auto transfer switch
- · Breakers control
- · No voltage control No speed control
- · Mains failure detection

PRODUCTS REQUIRED

AMF COMPACT or GENSYS COMPACT MAINS

DUAL MUTUAL STANDBY



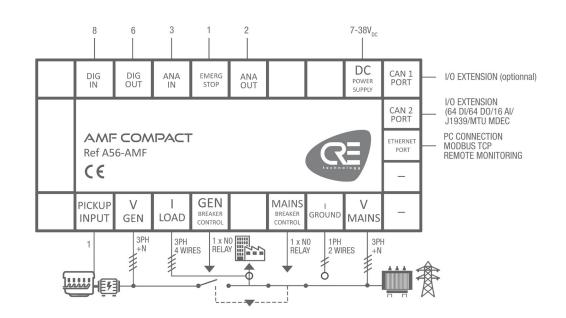
FEATURES

- · Mains failure detection
- Gensets hours meters equalization
- 1 genset in backup of the other one

PRODUCTS REQUIRED

• 2 AMF COMPACT

WIRING DIAGRAM





CRE TECHNOLOGY - 130, allée Charles-Victor Naudin - Zone des Templiers - SOPHIA ANTIPOLIS - 06410 BIOT - FRANCE Phone : + 33 (0)4 .92.38.86.82 - www.cretechnology.com - info@cretechnology.com DOCUMENT INDEX: H2023



AMF COMPACT Enhanced Auto Mains Failure generator controller

SPECIFICATIONS

ELECTRICAL SYSTEM

ELECTRICAL SYSTEM	
Electrical system	Compatible with 3 or 4 wires three-phase, or two- phase or single phase systems
DC POWER SUPPLY	
Power supply range	738 VDC
Maximum voltage	45 VDC during 15mn
Current consumption (at 24 VDC)	130 mA + the sum of maximum consumption of each digital ouput
AC VOLTAGE MEASUREMENT	
Generator measurement inputs	3ph + N (Neutral optional)
Mains measurement inputs	3ph + N (Neutral optional)
Measurement range	80500VAC
Current consumption	100 mA max
Accuracy	1%
Frequency range	3575 Hz, 15VAC minimum between phase and neutral
AC CURRENT MEASUREMENT	
Generator measurement inputs	4 wires (3ph)
Mains/Earth measurement inputs	2 wires (1ph)
Measurement range	05A; 1VA
Overload	Overload 15A during 10s
Accuracy	0.5%
INPUTS	
Digital inputs	9 : NO or NC to ground. Adjustable timer On and Off
Digital inputs expansion	64 : via CANopen
Analog inputs	3 : Resistive (0500Ω) or 020mA (with external resistor). Could be used as digital input. Library of sensors available. Configuration curve with up to 31 points
Analog inputs expansion	16 : via CANopen (0-20mA, 0-10VDC, PT100, Thermocouple,)
OUTPUTS	
Digital outputs	6 : NE or ND. 1.8A, over-current protected. Adjustable timer.
Digital outputs expansion	64 : via CANopen
Relay outputs (breaker control)	2 : 5A, 240VAC
Analog outputs	2:+/-10VDC: isolated output with adjustable gain and offset
MAGNETIC PICK-UP	
Voltage input range	0.540VAC
Frequency input range	50Hz10KHz
COMMUNICATION PORTS	
CAN	2 isolated port: - CAN 1: I/O extensions (optional) - CAN 2: J1939, I/O extensions or MTU MDEC
Ethernet	Isolated port: PC communication/ModBus TCP
ENVIRONMENT	
Operating temperature	-3070°C (-22158°F)
Storage temperature	-4070°C (-40158°F)

Humidity	95% non-condensing	
Altitude	Up to 4000m for 480VAC. Up to 5000m for 400VAC	
IP Front	IP65/NEMA rating 4 for HMI version IP20/NEMA rating 1 for core version	
IP Rear	IP20/NEMA rating 1	
DIRECTIVES		
EMC Directive 2014/30/UE - EMC General Requirements EN 61326-1	Immunity according with EN 61000-6-2 and Emission according with EN 61000-6-4	
Electrical Safety Directive 2014/35/ UE	According with EN 60950-1	
Vibrations and shocks	According with EN(IEC) 60068-2-6 and IEC 60068-2-27	
Temperature	EN (IEC) 60068-2-30; EN (IEC) 60068-2-1; EN (IEC) 60068-2-2; EN 60068-2-78	
DIMENSIONS - SWITCHBOARD MOUNTED VERSION WITH DISPLAY		
Overall (W x H x D)	245 x 182 x 40mm (9.64 x 7.16 x 1.57in)	
Panel cut out (W x H)	220 x 160mm (8.7 x 6.3in)	
DIMENSIONS - CORE BASED MOUNTED VERSION		
Overall (W x H x D)	260 x 157 x 44mm (10.24 x 6.18 x 1.73in) (depth with connectors)	
Fixing dimensions (W x H)	238 x 129mm (9.37 x 5.08in) (4 screws)	
Fixing hole	Ø5.24mm (0.21in)	
Mounting	DIN rail	
WEIGHT		
Controller	0.7kg (1.54lb)	
LCD DISPLAY CHARACTERISTICS		
Size	40x70mm (1.50x2.75in)	
Pixels	1024x512. Back light: 50cd/m ² typical, configurable	
Contrast	Configurable	
LANGUAGES		
Supported languages	English, French, Spanish in standard. Italian, Portuguese, Russian, German and other custom languages are available on request	



CRE TECHNOLOGY - 130, allée Charles-Victor Naudin - Zone des Templiers - SOPHIA ANTIPOLIS - 06410 BIOT - FRANCE Phone : + 33 (0)4 .92.38.86.82 - www.cretechnology.com - info@cretechnology.com DOCUMENT INDEX: H2023



AMF COMPACT Enhanced Auto Mains Failure generator controller

PROTECTIONS

GENERATOR ELECTRICAL PROTECTIONS

DESCRIPTION	ANSI CODE
Under frequency	81L
Over frequency	81H
Under voltage	27
Over voltage	59
Unbalance voltage	47
Over current	50
Over current IDMTL (Inverse Definite Minimum Time Lag)	51
Neutral over current	50N
Earth over current	51G
Unbalance current	46
Minimum active power	37P
Maximum active power	32P
Minimum reactive power	37Q
Maximum reactive power	32Q

MAINS ELECTRICAL PROTECTIONS

DESCRIPTION	ANSI CODE
Under frequency	81L
Over frequency	81H
Under voltage	27
Over voltage	59
Unbalance voltage	47
Minimum active power	37P
Maximum active power	32P
Minimum reactive power	37Q
Maximum reactive power	32Q

SYNCHRONIZATION PROTECTIONS

DESCRIPTION	ANSI CODE
Phase sequence	47

RELATED PRODUCTS

ADDITIONAL INPUTS/OUTPUTS		
BK5150	CANopen bus coupler	
KL9010	End connection terminal	
KL1488	8 digital inputs - 0 VDC	
KL1889	16 digital inputs - 0 VDC	
KL2408	8 digital outputs - 24VDC 0.5A	
KL2809	16 digital outputs - 24VDC 0.5A	
KL3044	4 analog inputs (0-20mA)	
REMOTE DISPLAYS		
A60P0	RDM 1.0 alarm reporting module	
A56VXX	i4Gen Touchscreen color display range	
BATTERY CHARGERS		
BPXX	3A, 5A, 10A, 20A, 40A. 12VDC, 24VDC	



CRE TECHNOLOGY - 130, allée Charles-Victor Naudin - Zone des Templiers - SOPHIA ANTIPOLIS - 06410 BIOT - FRANCE Phone : + 33 (0)4 .92.38.86.82 - www.cretechnology.com - info@cretechnology.com DOCUMENT INDEX: H2023